

Waste Management in a Low Carbon Economy

Jennifer Baron





2012 167 Mt TRANSPORTATION 34% INDUSTRY 30% BUILDINGS 17% ELECTRCITY 9% AGRICULTURE 6% WASTE 4%

How Important is Waste?

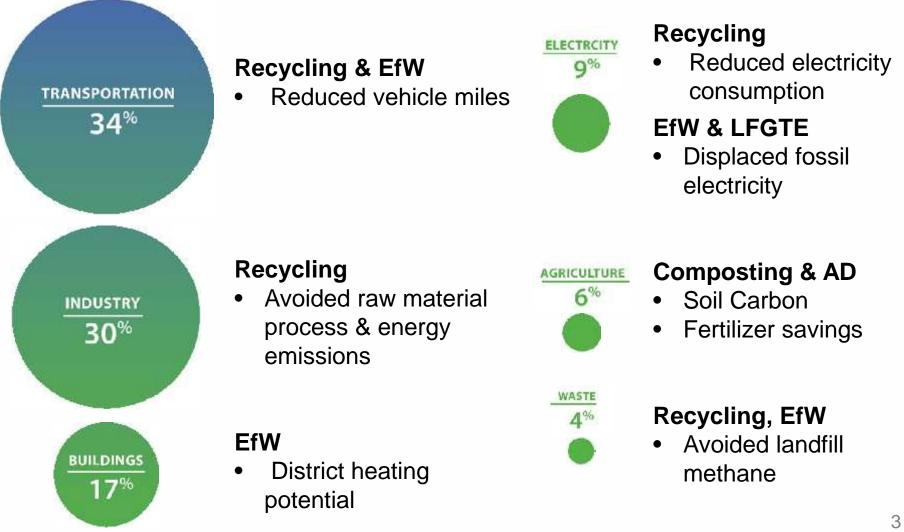
Source: MOECC (2014) Ontario's Climate Change Update

- From an inventory standpoint, not very important
- Only 4% of Ontario's GHG Inventory

However, the inventory approach misses a bigger picture



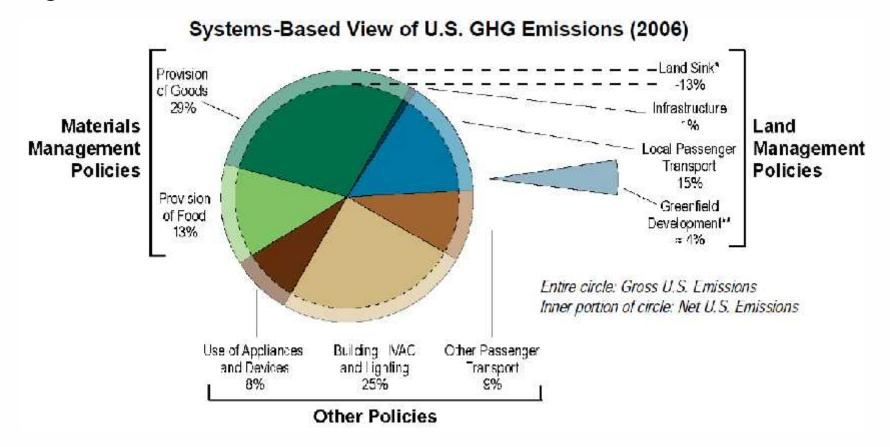
What if we look across sectors?





A Different Perspective:

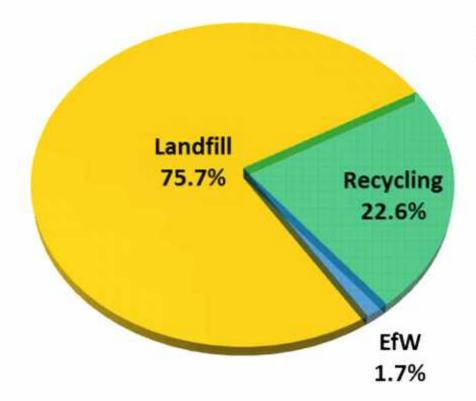
Significant Potential for GHG Reductions



Source: U.S. EPA (2009) Opportunities to Reduce Greenhouse Gas Emissions through Materials and Land Management Practices



Ontario: Current Picture



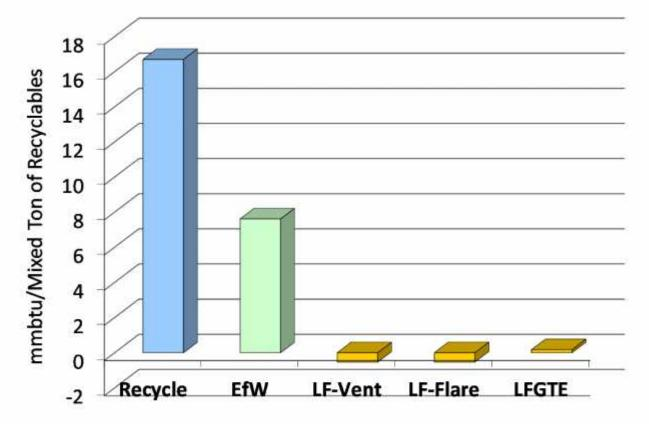
Landfilled & exported waste: A missed opportunity

- Additional truck traffic & fuel consumed
- Lost energy potential
- Greater GHG emissions from landfilling
- Lost economic benefit

Source: Statistics Canada (2008) Waste Management Industry Survey: Business and Government Sectors. EfW tonnage based on capacity of Algonquin & Elementa facilities



Energy: Waste is a Valuable Resource



Source: U.S. EPA Waste Reduction Model (WARM) Version 9 (October 2008)



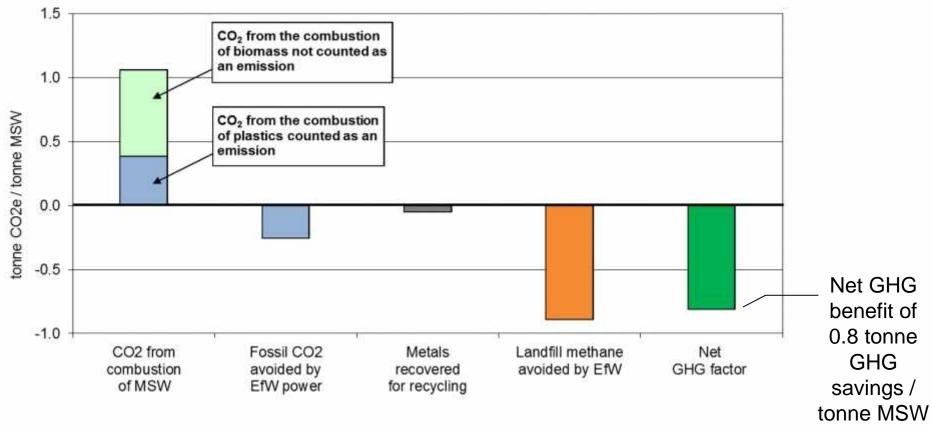
The GHG Value of Recycling

Recycle one ton of:	Reduce GHG emissions (tons CO ₂ e) by:		
Aluminum	9.8 tons		
Office Paper	4.4 tons		
Newspaper	1.9 tons		
Ferrous Metal	2.0 tons		
HDPE	1.0 tons		

Savings shown are relative to landfilling Source: USEPA, Waste Reduction Model (WARM version 12)



GHG Benefits of EfW – Ontario Case




"... MSW combustors actually reduce the amount of GHGs in the atmosphere compared to landfilling. The savings are estimated to be about 1.0 ton of GHGs saved per ton of MSW combusted."

J.S. EPA, Energy Recovery Webpage , http://www.epa.gov/wastes/nonhaz/municipal/wte/airem.htm#7



Carbon Offsets

- Clean Development Mechanism
- Voluntary Market (VCS)
 - Lee County, FL
 - First EfW facility in North America to generate carbon offset credits
 - Validated & 1st verification 2009
 - Hillsborough County, FL
 - Validated & 1st verification 2011
 - H-Power (Honolulu)
 - Validated 2014





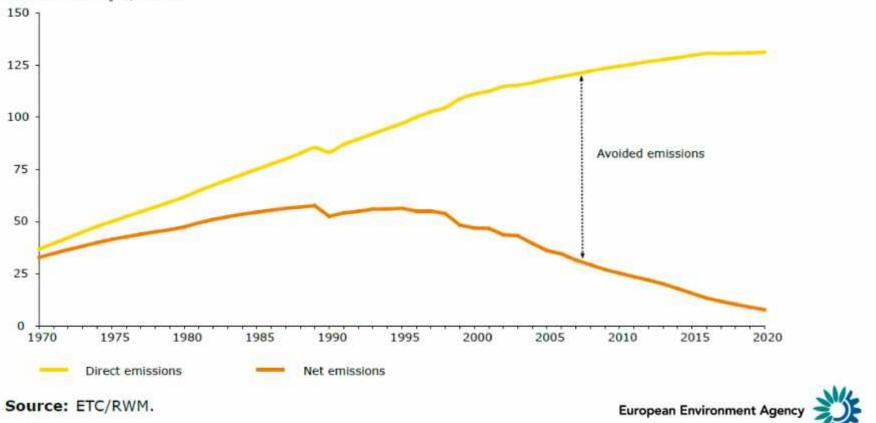
International Recognition

- U.S. EPA Clean Power Plan
- European Environment Agency: "As recycling and incineration with energy recovery are increasingly used, net greenhouse gas emissions from municipal waste management are expected to drop considerably by 2020"
- IPCC: WTE recognized as a "key GHG mitigation technology"
- Rio UN Conference: "We therefore commit to further reduce, reuse and recycle waste (3Rs), <u>and to increase energy recovery</u> <u>from waste</u>"
- Davos World Economic Forum: WTE included in the list of 10 low-carbon energy technologies



EU: Translating Sustainable Waste Management into GHG Success

Million tonnes CO2-equivalents





New Focus on Methane Reduction

Scientific community calls for separate regulation

"...short- and medium-lived sources (black carbon, tropospheric ozone, and methane) must be regulated separately and dynamically" Jackson, S., Parallel Pursuit of Near-Term and Long-Term Climate Mitigation Science (2009) 326: 526-527

"The case for developing parallel policy initiatives for near- and shortterm climate mitigation is compelling."

> Weaver, A., Toward the Second Commitment Period of the Kyoto Protocol Science (2011) 332: 795-796

Climate and Clean Air Coalition

- Announced by U.S. Sec. of State Clinton in 2012
- Focus on black carbon, HFCs, and methane

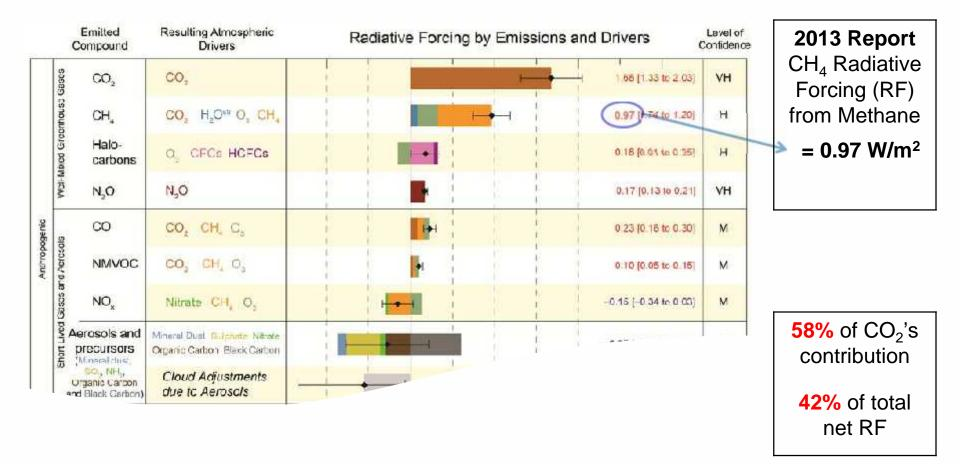
White House Methane Strategy – March 2014

Focus on Landfills, Natural Gas & Oil Production & Distribution, Coal Mines, and Agriculture





Why? Methane bigger contributor than previously thought: 2013 versus 2007 IPCC reports





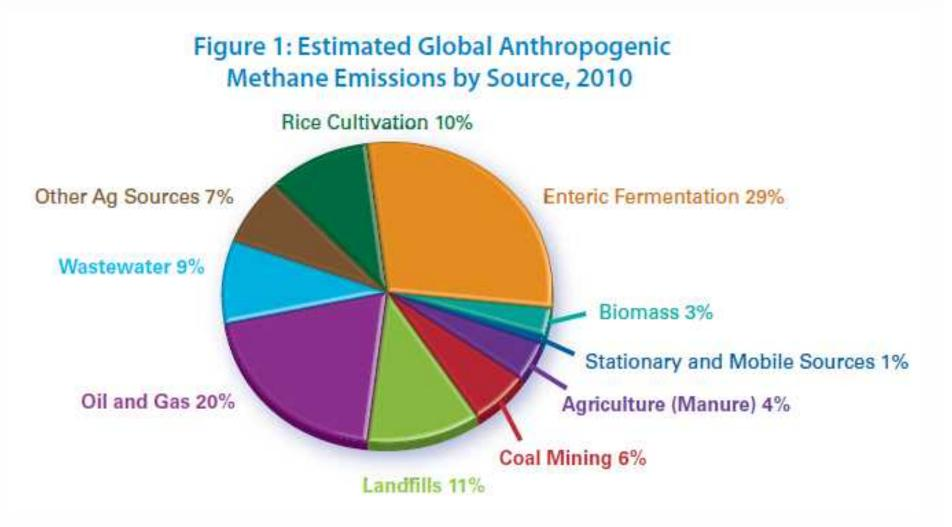
Increasing Trend in Methane GWP

Source	Year	GWP	Time Horizon (years)
IPCC 2 nd Assessment	1995	21	100
IPCC 3 rd Assessment	2001	23	100
IPCC 4 th Assessment	2007	25	100
Shindell et al.	2009	34	100
IPCC 5 th Assessment	2013	28 / 34	100

IPCC 5 th Assessment	2013	84 / 86	20
---------------------------------	------	---------	----

Many still refer to the 17-year old GWP of 21





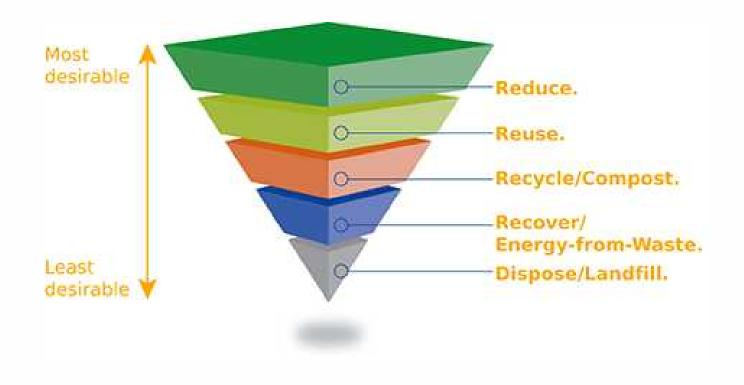
USEPA's Global Anthropogenic Emissions of Non-CO2 Greenhouse Gases

(EPA Report 430-R06-003)



Solid Waste Management Hierarchy

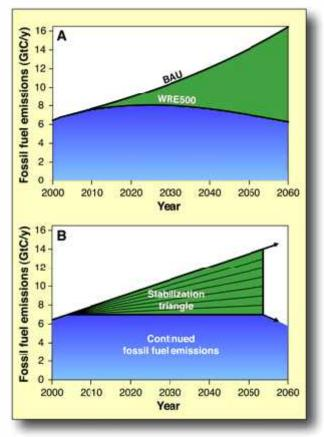
The European Union and the U.S. EPA have both concluded that following the waste management hierarchy generally maximizes energy savings and minimizes greenhouse gas emissions.





Putting the Benefits into Perspective

- 2004 Science article by Drs. Pacala and Socolow (Princeton University) introduced the concept of the stabilization triangle
- 7 gigaton of carbon per year (7 GtC/yr) reduction needed by 2054 versus BAU
- Subdivided into 7 manageable wedges of 1 GtC/yr each
- Seven wedges together would stabilize world-wide greenhouse gas emissions at today's emission rate



S. Pacala et al., Science 305, 968-972 (2004)



So, What If We All Followed the Hierarchy?

The Waste "Wedge"

The billion metric tonnes of carbon avoided is the equivalent of:

- Closing 1000 large coal-fired power plants
- Building 2 million 1MW wind machines
- Doubling our nuclear power plant capacity



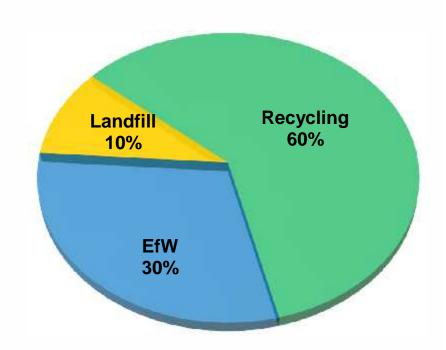
Bahor, B., M. Van Brunt, J. Stovall, K. Blue, 2009, Integrated waste management as a climate stabilization wedge, *Waste Management & Research* 2009: 27: 839-849



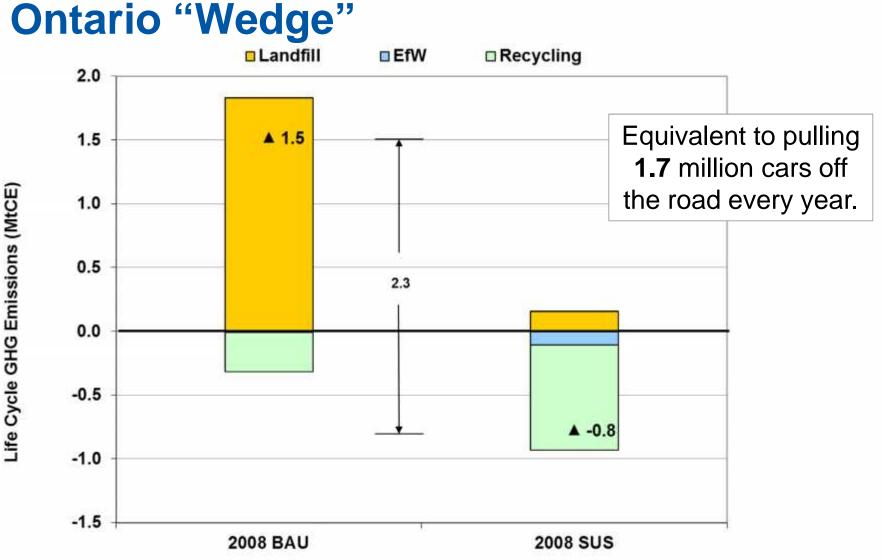
Ontario: The Potential

How much GHGs and energy could we save if:

- We achieved recycling goal of 60%?
- Increased EfW to 30%?
- And only landfilled 10%?

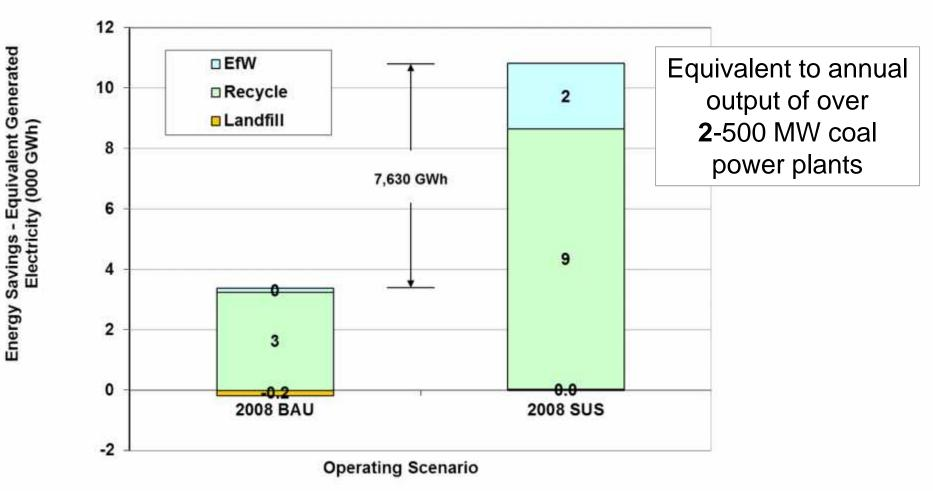






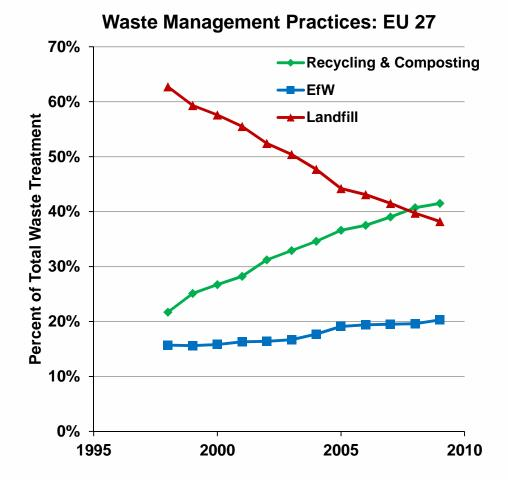


Ontario "Wedge": Energy Savings





EfW: Compatible With Recycling



- In the EU, recycling and Energy Recovery have grown together because of policies that minimize landfills.
- The European Environment Agency says "there is no evidence to support" the argument that "incineration of waste with energy recovery hinders the development of recycling."



Policy Tools: How Do We Get There?

- Learn from the EU Success
- Beyond the 3 R's: Embrace the Full Waste Hierarchy
 - Energy Recovery
- Discourage Landfilling: The Least Preferable Practice
 - Landfill levies
 - Biodegradable waste bans
- Preferential electricity rates / Feed in Tariff
 - WTE should be eligible
 - LFGTE, a less preferable process, is currently in
- Accurate carbon / carbon offset policy



Summary

- Ontario's current waste management represents a missed energy, GHG mitigation, and economic opportunity
- Ontario can achieve significant energy savings and GHG emissions reductions through implementation of the full waste hierarchy (4Rs)
- Ontario can learn through the experience of the EU
- Durham and York have blazed a path others may follow





Jennifer Baron jbaron@covanta.com (905) 404-4031