

Rethinking Waste Diversion

Stephanie Sidler Waste Management Technician Regional Municipality of Durham

Silent Diversion...



It just happens.

Region of Durham

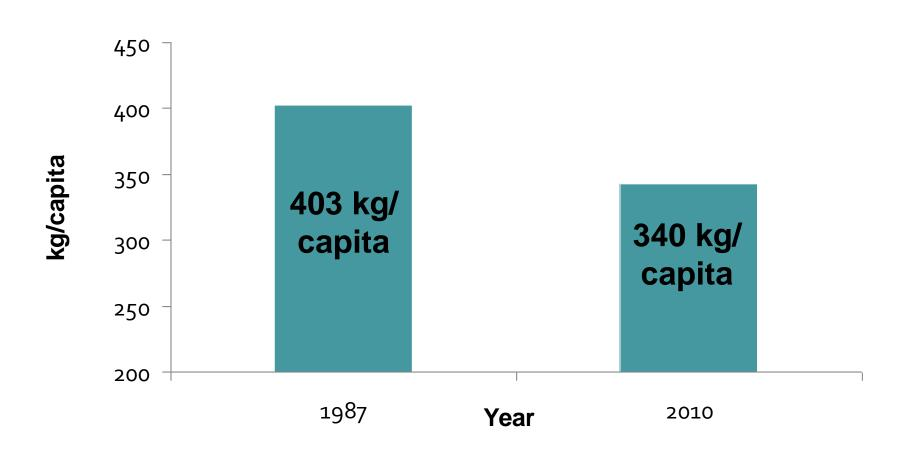




- Approximately 2,537 sq. km in area
- Current population of 650,000 across eight local area municipalities forecasted to reach 1 million by 2031
- The upper level of a two-tier government; Regional and Municipal
- Responsible for residential waste collection for six municipalities.
- Responsible for Blue Box collection and processing, waste disposal and composting for all eight area municipalities.

Region of Durham: Per Capita Generation Rates 1987 & 2010





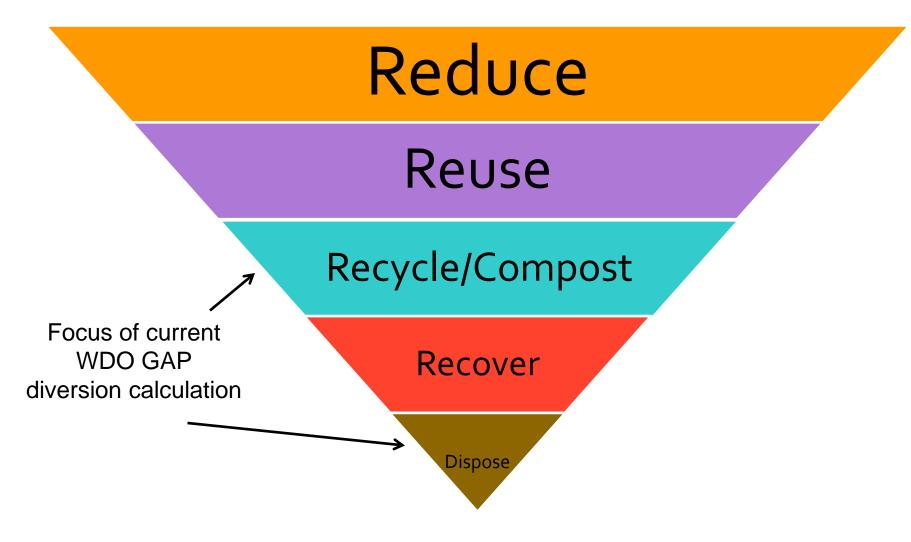
Region of Durham: Current Waste Diversion Programs











Current WDO GAP Diversion Calculation





3 100%

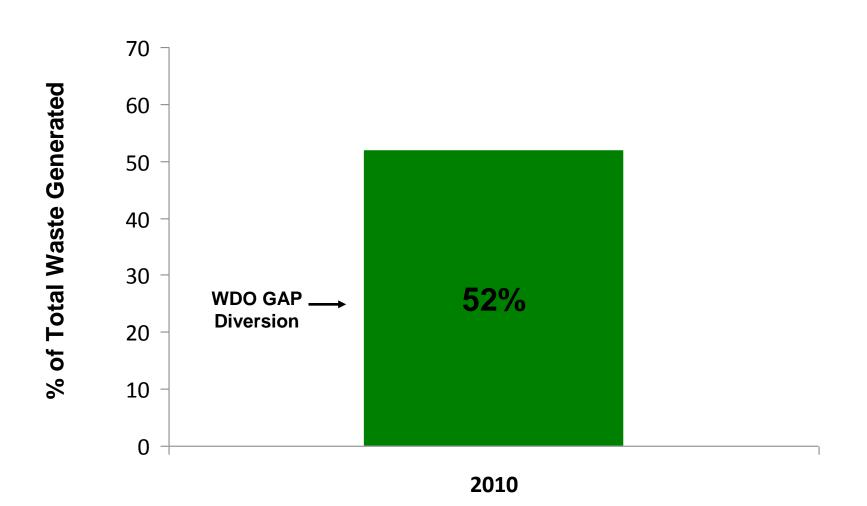
All of The Above 💠





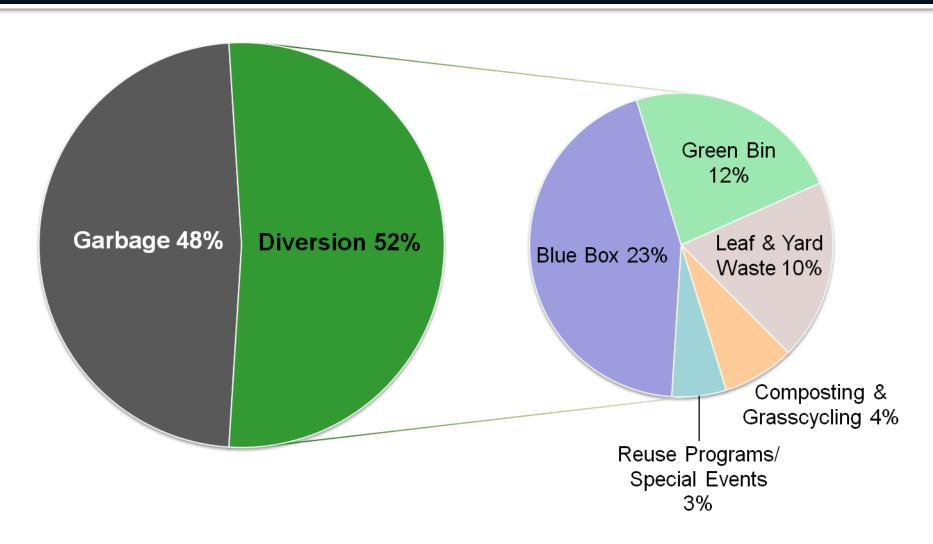
Region of Durham: 2010 WDO GAP Diversion Rate





Region of Durham: 2010 WDO GAP Diversion Rate





Region of Durham: Diversion Program Awards













of Ontario











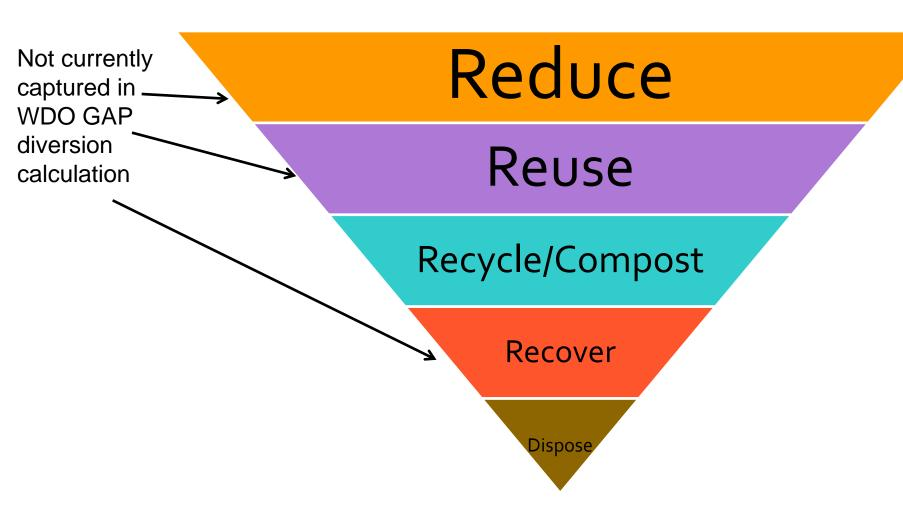






Solid Waste Management Hierarchy









Reduce

Reuse

Recycle/Compost

Recovery

Dispose

Glass Reduction in Region of Durham





750 mL glass bottle 0.7kg

2L PET plastic bottle 0.05kg

0.42kg

296 mL glass bottle 591 mL PET plastic bottle 0.03kg

Diversion impact = 3.5%

Plastic Water Bottles Reduction




"PET water bottles: recycling grows, while weight drops"





Newsprint Reduction in Region of Durham





CHERRY-B MB

Grapes unleashes on Big Burkie

MAMINIATOR

MARCH

City workers

offered wage freeze,
council counters
with raise ...
for themselve\$!

DON PEAT >> PAGE 5

INJURED? YOU DON'T PAY UNTIL WE SETTE

LUSHBLE A COMMINISTRATE CHESTRATE AND AUTOMATED AND THE AND A TOTAL AND THE AND

1991 Subscriptions: 81,681

1991 Weight: 0.35 kg

2010 Subscriptions: 62,902 2010 Weight: 0.18 kg

Diversion impact = 5%

Additional Reductions



























Advancing Technology



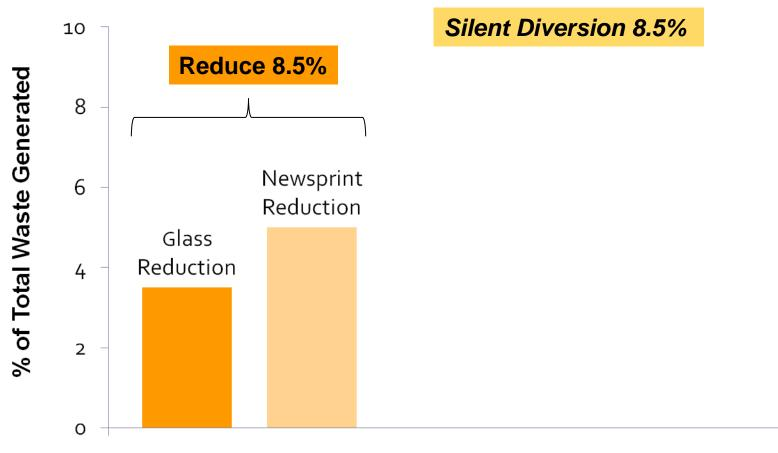
20 years later and all of these things fit in your pocket.















Reduce

Reuse

Recycle/Compost

Recovery

Dispose











DRESS FOR SUCCESS®

Going Places. Going Strong.



Habitat for Humanity Habitat pour l'humanité

FreecycleTO



ReStore



Boys & Girls Clubs of Canada Clubs Garçons et Filles du Canada

craigslist













viens in st



furnishing beginnings spreading hope













Big Brothers Big Sisters of North Durham Region



















Reuse: Charity Donations



- The 4 major Not-for-Profit organizations in Durham Region diverted a total of 2686 tonnes (1%) in 2010:
 - Salvation Army 243 tonnes
 - Habitat for Humanity 390 tonnes
 - Goodwill 790 tonnes
 - Canadian Diabetes Association (CDA) 1,263 tonnes

Diversion impact = 2%

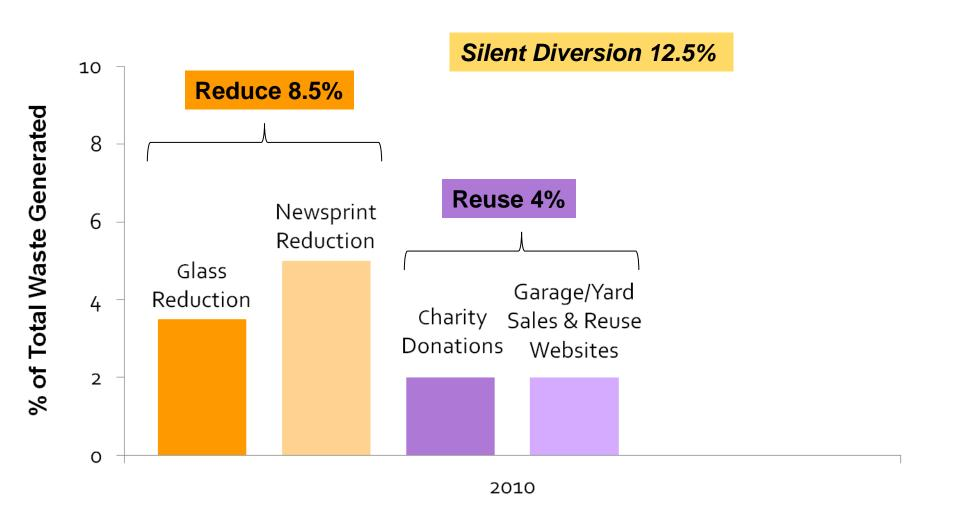
Reuse: Garage and Yard Sales















Reduce

Reuse

Recycle/Compost

Recovery

Dispose

Scavenging





Scrap Metal

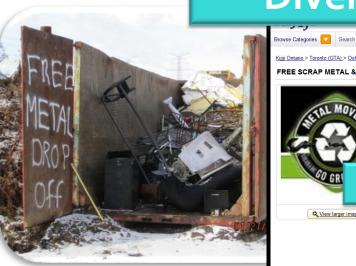








Diversion impact = 1%





Televisions, Desktop & Portable Computers, Monitors, VCR & DVD Players, Printers, Scanners, Photocopiers, Radios, Receivers, Speakers, Etc.

RESIDENTIAL & COMMERCIAL PICK UP

Scavenging

O1/27/2012 10:01

Recycling: EPR Return-to-Retail Initiatives



Household hazardous waste, electronics and tires

- Plastic shopping bags
- Plastic plant pots and trays
- Mattresses
- Pharmaceuticals







ontario Tire Stewardship



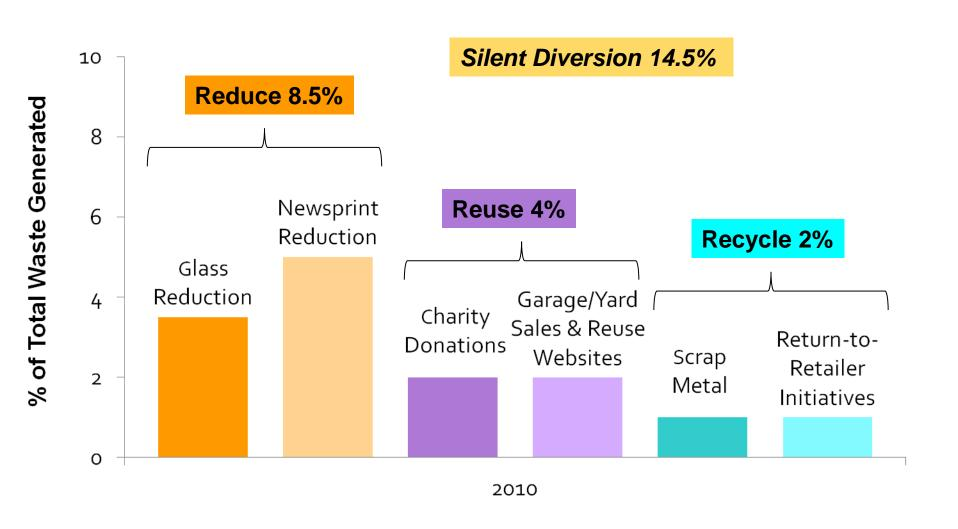




Diversion impact = 1%

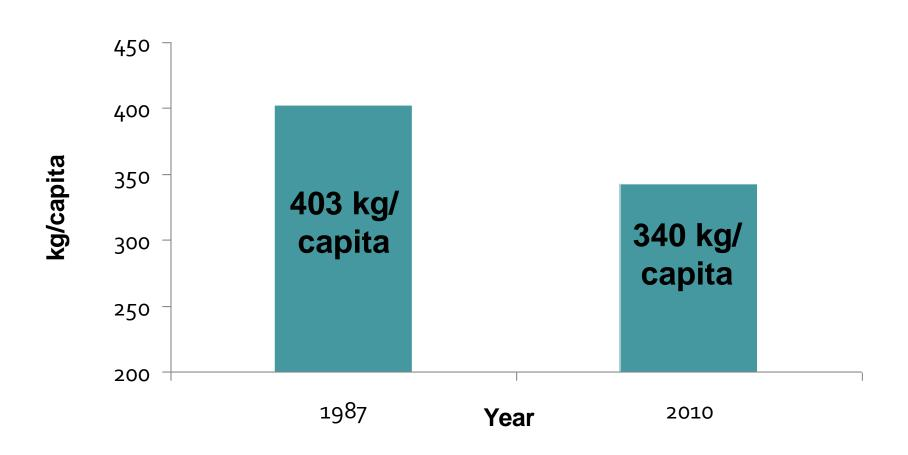
Silent Waste Diversion





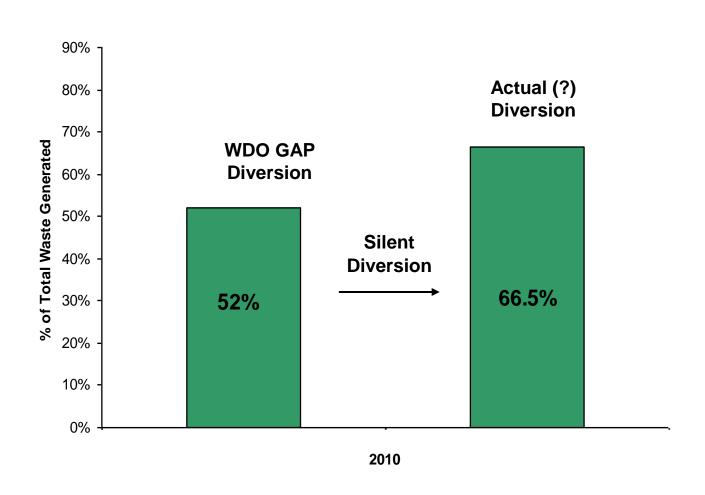
Region of Durham: Per Capita Generation Rates 1987 & 2010





Region of Durham: 2010 Actual Diversion Rate





Conclusion



Reduce = 8.5%

Reuse = 4%

Recycle/Compost = 2%

Recover

Dispose

Thank You!



Stephanie Sidler, C. Tech.
Regional Municipality of Durham
Works Department
905-579-5056 ext.2235

Stephanie.Sidler@Durham.ca