
## RYERSON UNIVERSITY



### **MOE Noise Guidelines**

Prof. Ramani Ramakrishnan, DSc., P. Eng.

Dept. of Architectural Science Ryerson University



- INTRODUCTION
- **FEW EXAMPLES**
- **MOE GUIDELINES**
- SIMPLE APPLICATIONS
- **CONCLUSIONS**



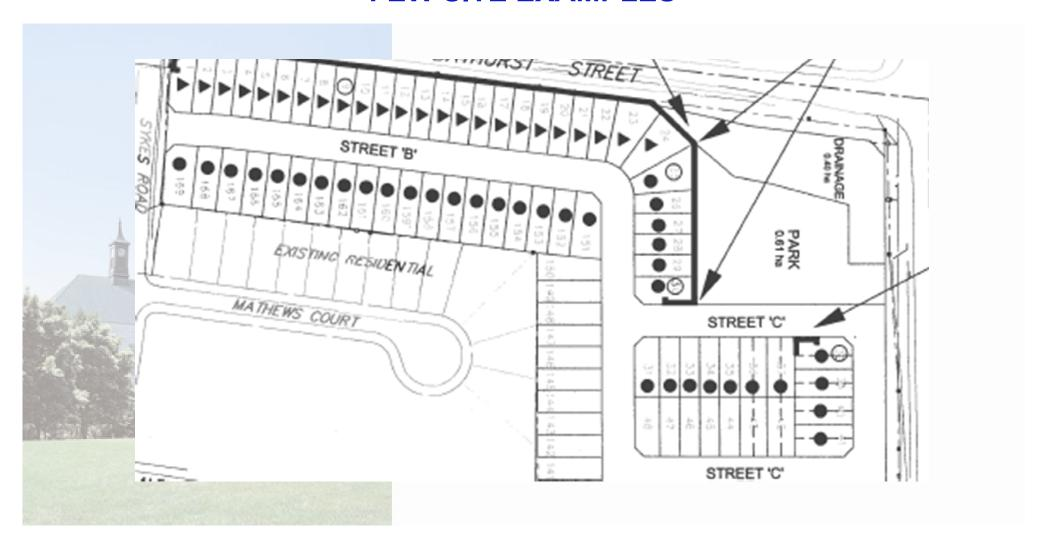
#### **INTRODUCTION**



- MANDATE
- **EPA 1971 ACT**
- DEFINITION
- > PLANNING ACT
- > SECTION 9 OF EPA

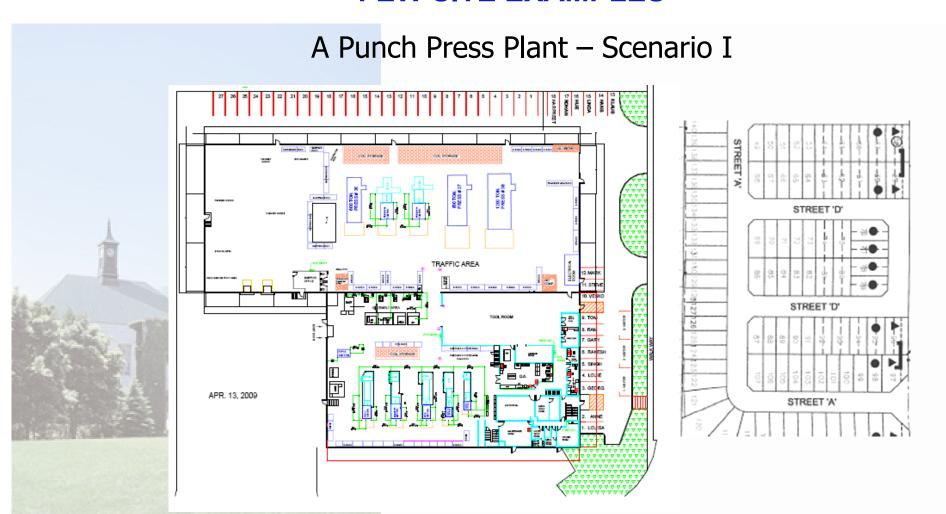


#### **FEW SITE EXAMPLES**



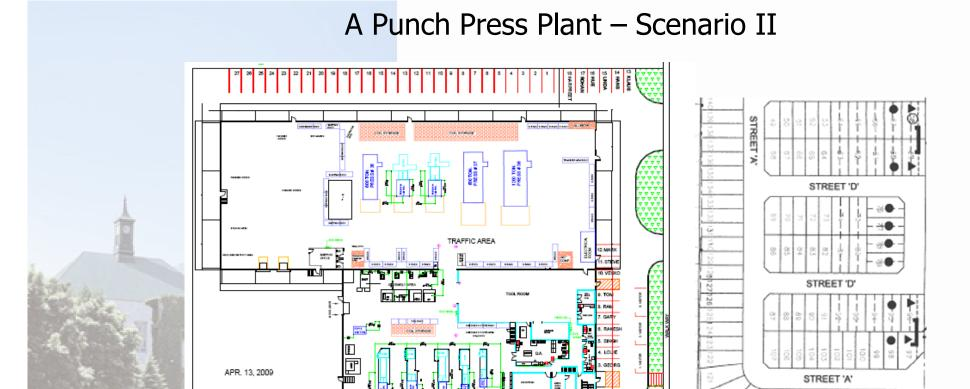


#### **FEW SITE EXAMPLES**

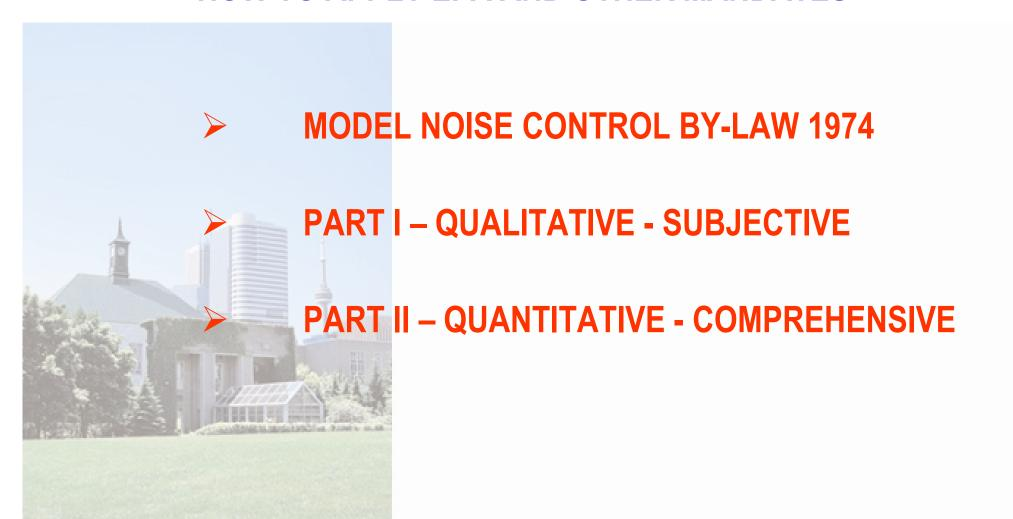




#### **FEW SITE EXAMPLES**



#### **HOW TO APPLY EPA AND OTHER MANDATES**





#### **HOW TO APPLY EPA AND OTHER MANDATES**

- SOUND POWER OUTPUT
- > NOISE CONTROL AT SOURCE
- PATH NOISE CONTROL
- **ESTABLISH NOISE LIMITS**
- MODEL MUNICPAL NOISE CONTROL BY-LAW, 1978



#### **NOISE CONTROL BY-LAW – PART II - CONTENT**

- **❖ NPC-101 TECHNICAL DEFINITIONS**
- **❖ NPC 102 INSTRUMENTATION**
- **❖ NPC 103 PROCEDURES**
- **❖ NPC 104 SOUND LEVEL ADJUSTMENTS**
- **❖ NPC 105/205 STATIONARY SOURCES**
- **❖ NPC 106/STAMSON -ROAD TRAFFIC SOUND LEVELS**



#### **NOISE CONTROL BY-LAW – PART II - CONTENT**

- **❖ NPC 207 IMPULSE VIBRATION IN RESIDENTIAL BUILDINGS**
- **❖ NPC 115 CONSTRUCTION EQUIPMENT**
- **❖ NPC 116 RESIDENTIAL AIR-CONDITIONERS**
- **❖ NPC 117 DOMESTIC OUTDOOR POWER TOOLS**
- **NPC 118 MOTORIZED CONVEYANCES**
- **❖ NPC 119 BLASTING**



#### **NOISE CONTROL BY-LAW – PART II - CONTENT**

- ❖ NPC 131 GUIDELINES FOR NOISE CONTROL IN LAND-USE PLANNING
- **❖ NPC 132/232 GUIDELINES FOR NOISE CONTROL IN RURAL AREAS**
- ❖ NPC 133/233 GUIDELINES ON REQUIRED INFORMATION FOR ASSESSMENT OF STATIONARY SOURCES OF SOUND
- \* NPC 134/234 GUIDELINES ON REQUIRED INFORMATION FOR ASSESSMENT OF PLANNED LAND USES



# **MOE** Procedures

# **Basic Purpose**

- Measure and assess offending sound Levels
- Predict and assess offending sound levels



# **MOE** Procedures

#### Assessment Process: STEP I

- Preliminary site visit
- Categorize the sound sources
- NPC 101 Technical Definitions to determine STEP II



#### Assessment Process: STEP II

- Choose appropriate Instrumentation NPC 102
  - 1. Simple Sound Level Meter
  - 2. Integrating Sound Level Meter
  - 3. Octave Band Analyzer
  - 4. Impulse Meter



### **Assessment Process: STEP III**

- ➤ Establish Sound Level Limit NPC 205/NPC 131
  - 1. Receptor Location
  - Traffic Noise Model
  - 3. Other Industrial Sources
  - 4. 20 Minute and/or 48 Hour Measurements



#### Assessment Process: STEP IV - A

- Establish Sound Level of Industry NPC 103
  - 1. Receptor Location
  - 2. Octave Band Readings
  - 3. Impulse Sound Readings
  - 4. Simple dBA Measurements



#### Assessment Process: STEP IV - B

- Establish Sound Level Transportation Sources NPC 131
  - 1. Receptor Location
  - 2. Road/Rail Traffic Modelling NEF/NEP Contours



#### Assessment Process: STEP V


- Establish Source Character and Penalties NPC 104
  - Impulse Sound
  - 2. Shooting Ranges
  - 3. Tonality
  - 4. Buzz and/or other characteristics



#### Assessment Process: STEP VI

- Assess Noise Compliance
  - Source Noise Level
  - 2. Penalty
  - 3. Noise Limit
  - 4. Compliance
  - 5. Control Measures





CONCLUSIONS

**Any Questions?** 

